355/PL 600A

HYDRAULIC BOLLARDS WITH PUMP IN THE CONTROL UNIT

PILOMAT 355/PL 600A automatic bollards are the products with the best quality/price ratio of the hydraulic PILOMAT range. Current models are the result of the dedication of more than 40 years in the field of access control and a twenty-year specialization in bollards.

The installation of 355/PL 600A bollard is recommended for the management of: pedestrian areas, private parkings, business parkings, private driveways, business driveways, commercial driveways.

Customize your system with the several optionals available to obtain the most effective solution.





PILOMAT s.r.l.

www.pilomat.com / pilomat@pilomat.com Via Zanica 17/p, 24050, Grassobbio (BG) Italy Tel. +39.035.29.72.20 Copyright 2016© Pilomat S.r.I. All rights reserve

PAG.1/3

355/PL600A_DATASHEET.16 REVIEW 09/05/2016

Information in this document is for information only. In pursuit of its policy of continuous refinement and improvement, Pilomat reserves the right to amend this information at any time and without prior notice. Actual product may differ from images shown



355/PL 600A

OPTIONAL ITEMS

PILOMAT BOLLARD 355/PL 600AFEV - NORMAL STEEL PAINTED

PIT IN ALUZINC FOR PILOMAT 355/PL 600A - COUNTERFRAME AND BRACKETS ONE PIT FOR EACH BOLLARD

CONTROL UNIT FOR PILOMAT 355/PL 600A

MULTILED FLASHING LIGHT- 8 LED POINTS

BUZZER ACOUSTIC SIGNAL FOR AUTOMATIC BOLLARDS

REFLECTING ADHESIVE STRIP - WHITE (NO-LOGO)

HEAD WITHOUT LOGO FOR PILOMAT 355/PL 600A

PAINTING WITH RAL COLOUR ON REQUEST

BIODEGRADABLE FUCHS OIL FOR HYDRAULIC PUMP

HEATING RESISTANCE FOR PILOMAT BOLLARDS - TRANSFORMER AND THERMOSTAT ONE RESISTANCE FOR EACH BOLLARD

RADIO RECEIVER

RADIO TRANSMITTER TWO-CHANNEL

TRAFFIC LIGHT WITH TWO LIGHTS (GREEN-RED)

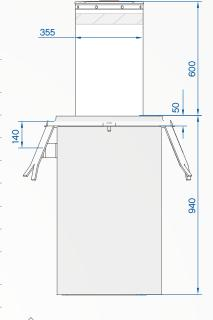
INDUCTIVE DETECTOR FOR LOOPS

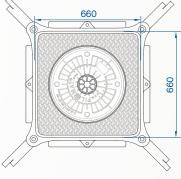
INDUCTIVE LOOP - DIMENSION: 7,60m - 9,60m - 12,60m - LINE: 15m AND 30m

TIMER PROGRAMMER

INDUCTIVE CARD READER

LOCK SELECTOR







PILOMAT s.r.l.

www.pilomat.com / pilomat@pilomat.com Via Zanica 17/p, 24050, Grassobbio (BG) Italy Tel. +39.035.29.72.20 Copyright 2016© Pilomat S.r.I. All rights reserve

PAG.2/3

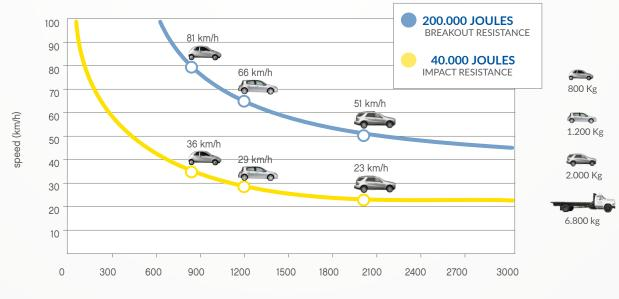
355/PL600A_DATASHEET.16 REVIEW 09/05/2016

Information in this document is for information only. In pursuit of its policy of continuous refinement and improvement, Pilomat reserves the right to amend this information at any time and without prior notice. Actual product may differ from images shown



355/PL 600A

MOVING CYLINDER	NORMAL STEEL FE370
MOVING CYLINDER DIAMETER	355mm
MOVING CYLINDER HEIGHT	600mm
MOVING CYLINDER NORMAL STEEL THICKNESS	5mm
MOVING CYLINDER NORMAL STEEL FINISH	POLYESTER POWDER PAINT - STANDARD GREY ANTHRACITE
REFLECTING ADHESIVE STRIP	YES - HEIGHT 55mm
RISING SPEED	12cm/s
LOWERING SPEED	25cm/s
MANUAL EMERGENCY LOWERING	YES (ALSO FOR VERSION WITH AUTOMATIC LOWERING IF POWER FAILED)
SAFETY REVERSAL PRESSURE SWITCH	YES
CONNECTION LINE TO CONTROL UNIT	STANDARD 10m (MAX. LENGTH 20m)
VOLTAGE FOR CONTROL UNIT	230Vac (+/- 10%) 50/60Hz
HYDRAULIC PUMP	IN THE CONTROL UNIT
PROTECTION CLASS	IP67
TYPE OF USE	INTENSIVE - LIFE AVERAGE 3.000.000 MOVEMENTS - 2000 MOVEMENTS/DAY
IMPACT RESISTANCE (WITHOUT DEFORMATION)	40.000 J
BREAKOUT RESISTANCE	200.000 J
OPERATING TEMPERATURE	-40 °C +70 °C (FOR LOW TEMPERATURES SEE HEATING RESISTANCE)



mass (kg)

PAG.3/3



PILOMAT s.r.l. vww.pilomat.com / pilomat@pilomat.com /ia Zanica 17/p, 24050, Grassobbio (BG) ⁻el. +39.035.29.72.20

Copyright 2016© Pilomat S.r.l. All rights reserved

355/PL600A_DATASHEET.16 REVIEW 09/05/2016

ł

Information in this document is for information only. In pursuit of its policy of continuous refinement and improvement, Pilomat reserves the right to amend this information at any time and without prior notice. Actual product may differ from images shown