
OPEN XL MOUV'ROC SPORT END FACADE





OPEN XL MOUV'ROC COMBINATION 01

Ref. 09 410 03 01

13 simultaneous users 94 exercises

Presentation

Open Mouv'roc has been designed as an outdoor fitness room to offer sportsmen, experts or beginners, juniors or seniors, a free access sheltered space to do muscle strengthening or stretching exercises.

It offers a variety of apparatuses for a comprehensive training programm: the inside apparatuses allow 9 people to practice simultaneously and in one place. 4 additional users can train on the outside wall. Open Mouv'roc is also suitable for people with reduced mobility. It is also a real place of relaxation which encourages intergenerational exchanges.

The apparatuses of Open Mouv'Roc are fixed, the user works safely with all or part of his body weight. Pictograms with QR codes indicate to the user the appropriates exercices for each apparatus. Mouv'roc Open is compact and adapts perfectly to the constraints of dense outdoor spaces.

Description

Open Mouv'roc is made up of a structure and end facade, on which the apparatuses are fixed on both sides and of a roof. It is fitted with 8 apparatuses. The configurable space can include 1 combo. 13 simultaneous users can do up to 94 exercises. Its large roof, supported by poles, allows the practice of physical activities in any weather.

ROOF COMPOSITION:

- 2x longitudinal cross bars, IPE 120 in galvanized steel
- 4x cross bars, IPE 80 in galvanized steel
- 4x braces, 50x50, in galvanized steel
- 1x galvanized steel gutter
- 6x peripherical covers (strips) in zinc and powder coated steel, 2 mm thick
- 8x 13 mm thick HPL panels covering the cross bars.

The watertightness is ensured by polyurethane seals + 1 gutter outlet through one of the 2 posts.

The assembly is supported by two zinc and powder coated steel posts, fitted with a cover to access the sealing hole inside the post.

FACADE COMPOSITION:

- 2x zinc and powder coated steel posts
- 1x intermediate post in galvanized steel
- 10x 3mm thick cross bars in galvanized steel
- 8x large format HPL panels, 13 mm thick, fixed onto the galvanized steel crosspieces
- 8x small format HPL panels 13 mm thick, fixed onto the galvanized steel crosspieces







OPEN XL MOUV'ROC SPORT END FACADE

COMPOSITION OF THE APPARATUSES:

The apparatuses are fixed on the facade. No moving parts. Their ergonomics have been designed to offer an optimal working position for any person from 1.40 m tall.

Apparatus shown: vertical bars & cleats, lumbar rollers, vertical push-ups, wall bars, roman chair, sit-up bench.

+ Satellite Punching bag.

The apparatuses and the satellites are in galvanized steel. The diameter of the steel tubes for the apparatus is between 27 and 50 mm. The handles of the roman chair and the wall bars are covered with soft black rubber for better comfort. The inclined board is made of HDPE (High Density Polyethylene).

The punching bag is made of 9 mm thick strengthened rubber.

Near each appartus, a printed HPL sign indicating the associated exercises is fixed.

Open Mouv'roc complies with European standard NF EN 16630: 2015, specifying the general requirements for security, control, maintenance and test methods relating to physical training modules.

INSTALLATION:

Maximum surface of the concrete slab: 68 sqm².



Materials

1 | HPL

HPL is a compact outdoor facing material made by stacking sheets of paper impregnated with reinforced pressure (10 MPa) at a temperature of 160°C. An acrylic film provides extra

PROPERTIES :

Impact-resistant

Dimensional stability

Resistant to ultraviolet light

2 | GALVANIZED STEEL

These items are treated by hot galvanization and coated with kilnfired polyester powder.

PROPERTIES:

Resistant to impact and friction Hard wearing

3 | ZINC AND POWDER COATED STEEL

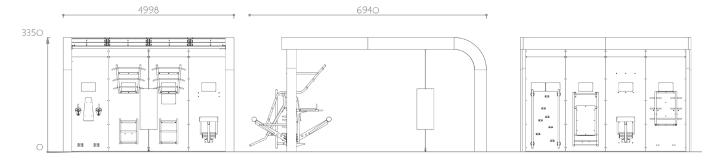
The steel components are zinccoated then treated with our Powder shot-blasting, the parts are coated with an initial layer of epoxy powder and a second layer of polyester powder) to provide rust-proofing and to increase its lifespan.



PROPERTIES :

Protection against corrosion

Dimensions





➤ Colours

Colours of the model shown:

Metallic structure: Irrawaddy 2525

HPL panels: Charcoal

Facade side: Graphite grey RAL 7024

Steel parts: Colours to be selected within the RAL tints HPL-Panels: Colours to be selected within the FUNDERMAX tints.. Facade side: Colours to be selected within the RAL tints







OPEN XL MOUV'ROC SPORT END FACADE

COMBINATIONS WITH SATELLITES







The whole comprehensive range of combinations and satellites is on sineugraff.com



A COMPREHENSIVE **RANGE**



Inner





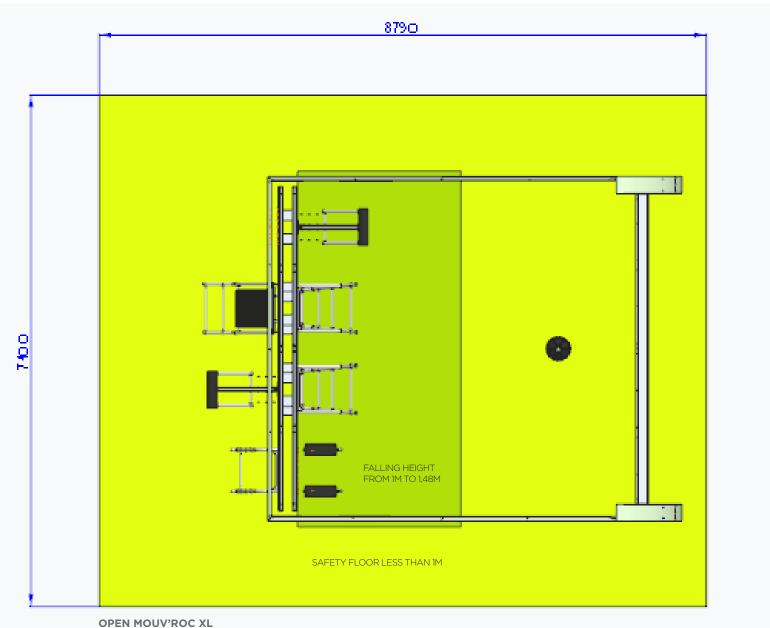






OPEN XL MOUV'ROC SPORT END FACADE

≥ Floor set up



Ref. 09 410 03 01

12 HOURS WITH 4 PEOPLE + A CRANE OR A FORKLIFT CONCRETE MEMBER SURFACE SQ.M 65,05 SQ.M FALLING HEIGHT FROM 1M SQ.M. TO 1,48M **12,25 SQ.M** SAFETY FLOOR LESS THAN 1M **51,75 SQ.M** SQ.M PERIMETER lm 32,40 LM

The NF EN 16630 standard imposes a safety floor for impacts on training areas with falling heights greater than 1m.

However, for an optimal training comfort and safety, Sineu Graff recommends covering the entire concrete slab with a safety floor.





